Welcome to

Learning Link


E-learning to fast-track your governance skills and knowledge



www.nga.org.uk/learninglink

Contents

Our Learning Link Subscription Our learning collections Where to start Signing up for your account Logging in to your account Accessing your benefits	 3 4 5 6 7 		
		9	
		Accessing your learning	11
		Downloading your certificates	13
		Accessing our support hub	14



Your Learning Link Subscription

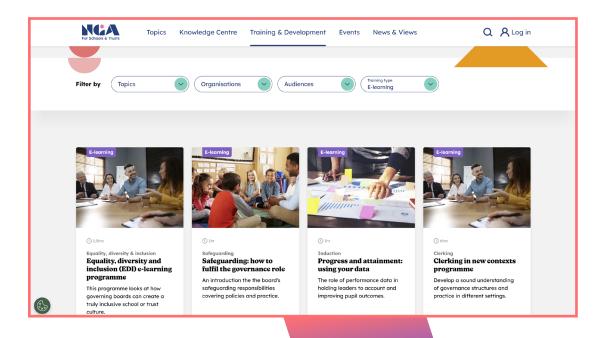
Welcome to NGA's e-learning platform Learning Link.

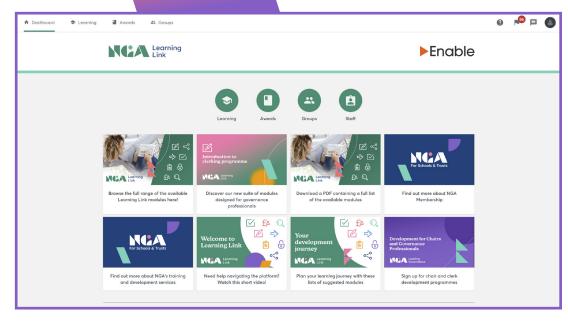
You now have 12 months access to over 60 modules, covering essential areas of governance knowledge that can be completed as and when you need them.

On the following pages we will guide you through setting up your account, how to access our e-learning, and give you some suggestions as to where you might like to start.

You can also find the <u>full list of available modules</u> on our website, as well as some recommended <u>development journeys</u> for your setting that will help you to get started.

If you would like our team to make you a Learning Link plan that sits alongside your board's existing training schedule, please get in touch via learninglink@nga.org.uk.





Our learning collections

All our e-learning is sorted into these handy categories to help you better find what you need.

Good governance

These modules aim to help you improve the effectiveness of your governing board, including visiting your school or schools, Ofsted inspections and succession planning.





Structures, roles and responsibilities

These modules will help you to understand school and trust structures, and what is expected of you as a governor or trustee.

Vision, ethos and strategic direction

Covering risk management, evaluating effectiveness and your role in school improvement, these modules will help you shape your school or trust's strategic direction.





Compliance

Covering key areas of compliance such as safeguarding, health and safety and admissions, these modules will make you aware of the most important points from legislation and guidance.

Finance

These modules will provide you with the tools and approaches for developing financial efficiency in your school or trust.





Pupil success and wellbeing

These modules focus on the core purpose of your schools or trust – the quality of education it should be providing to pupils.

Staffing

These modules cover the key stages in the lead executive recruitment process and the critical role the board has in holding executive leaders to account through effective headteacher appraisal.





Clerking

These modules will help new and experienced clerks to get a better understanding of their role and how to carry it out well.

Where to start

With over 65 modules available on Learning Link the choice of what to study can often feel quite daunting – especially when, as volunteers, our time and capacity can be limited.

We recommend that you undertake at least one piece of e-learning each term, so have a look at our suggestions below and see if you see something that may be a knowledge gap for you, or a useful refresher for an upcoming task.

Annually



Safeguarding: how to fulfil the governance role: 5 x 20 minutes

This module covers what you and your board must do to fulfil their safeguarding role. It is regularly updated in line with any changes to KCSiE and will fulfill the mandatory safeguarding requirement.

Autumn Term



Setting performance objectives for executive leaders: 15 minutes

This practical module focuses on the board's role in the choosing and framing of suitable objectives and demonstrates how good objectives can be drafted.

OR

Succession planning: 40 minutes

This provides guidance and practical steps for preparing and reviewing a succession plan for chairing roles and encouraging ongoing development.

Spring Term



Effective financial governance in schools and trusts: 4 x 30 minutes

This module outlines the types of funding trusts receive, how this should be used and managed, and the strategic and compliance function of the board.

OR

Governance monitoring: a tool to help drive improvement: 10 minutes

This module is a short audit tool to help you write an action plan that ensures your monitoring is as effective as possible.

Summer Term



Creating a new vision for your school or trust: 15 minutes

This module provides a good understanding what a school or trust vision should look like, as well as how to create or refresh the vision for your school or trust.

OR

Equality, diversity and inclusion programme: 2 x 15 & 2 x 30 minutes

This programme focusses on creating an inclusive culture through practice, going beyond compliance by teaching the knowledge, understanding and tools to do so.

As needed

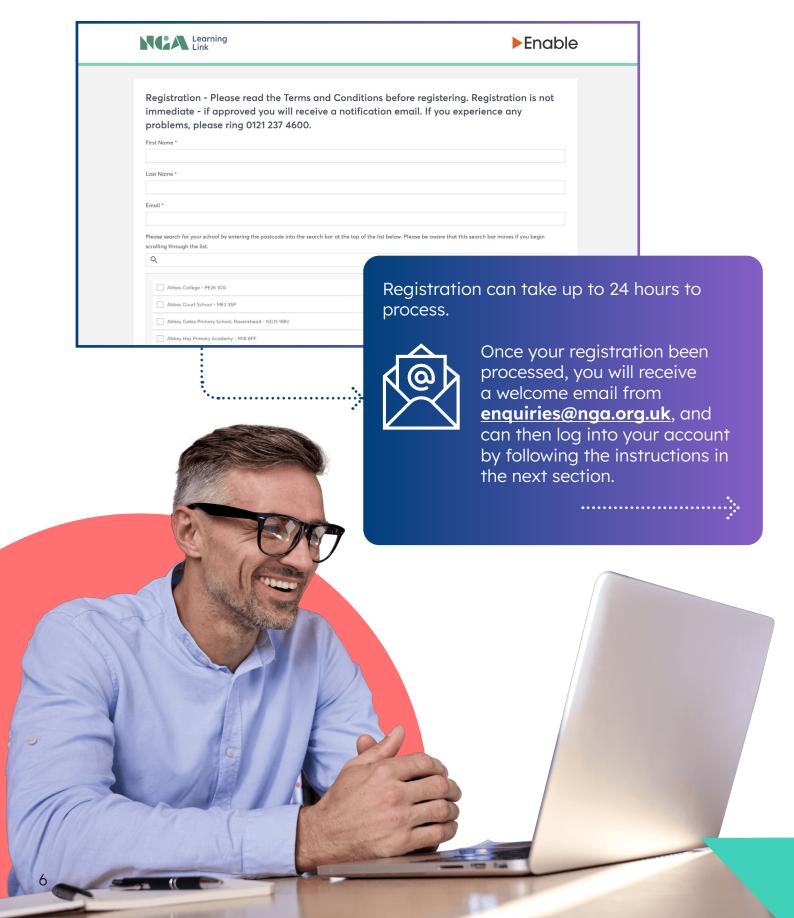


Recruiting a senior executive leader: 2 x 30 minutes How to: review suspensions and exclusions: 45 minutes Ofsted inspections: step-by-step: 45 minutes

Signing up for your account

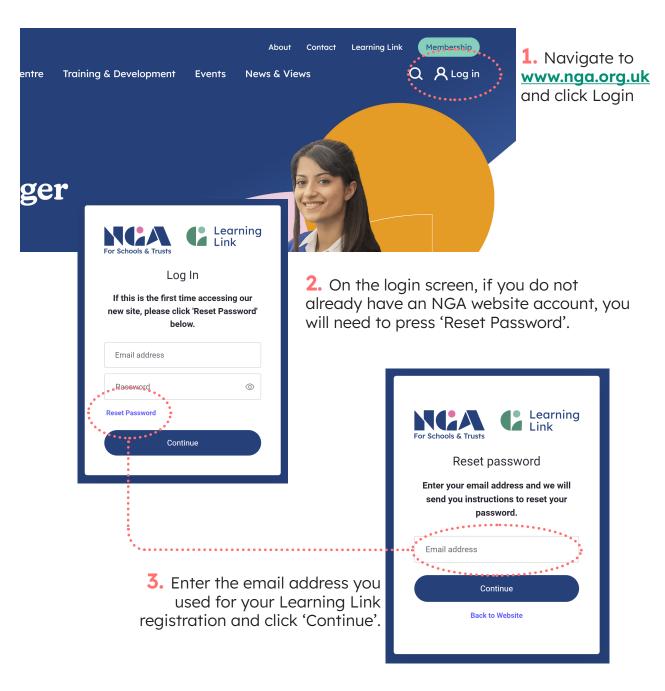
You will need to register for an account in order to access the platform. You can either do that by visiting the <u>self-registration page</u> or your board administrator can add you as a board member through the member management area of our website.

To register yourself, visit https://nga.vc-enable.co.uk/register and fill out the form:



Logging in to your account for the first time

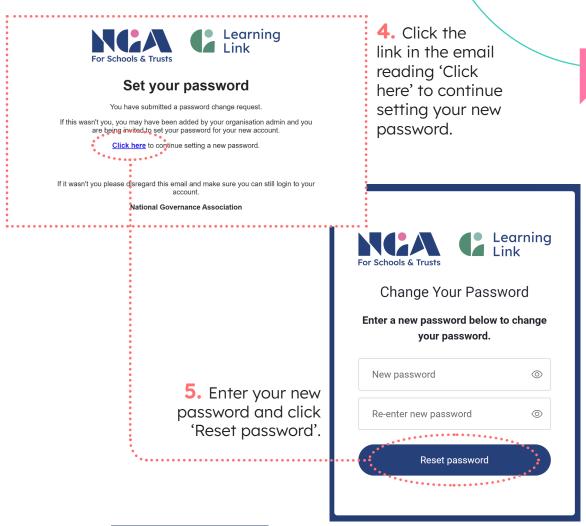
Once your registration has been processed, you will need to set up your new password and log into your account. See the following two pages for how to do this:



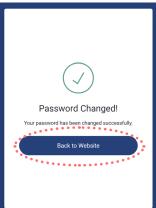


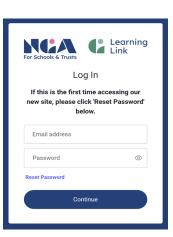
4. Check that email address for an email subject line: "Set your new password." Make sure you check your Junk or Spam folder if it is not in your inbox.






6. On the confirmation message click 'Back to Website.






7. This will take you back to the previous login page, where you can enter your email address and new password, and log in to the site.



8. Once logged in, you will see our website now has a link to 'My NGA', where you can find your bookmarks, booked events, and other benefits of your subscription.

Once you have logged in like this you won't need to go through this process again unless you forget your password and need to reset it.

Accessing your benefits



You can manage your account and access your benefits from your Member Dashboard.

To access this click 'My NGA'.



As you scroll down the member dashboard you will see links to access the various benefits that are relevent to your membership or subscription type.


For example, if you have Gold Membership, you will see the option to raise a

Gold Advice query.



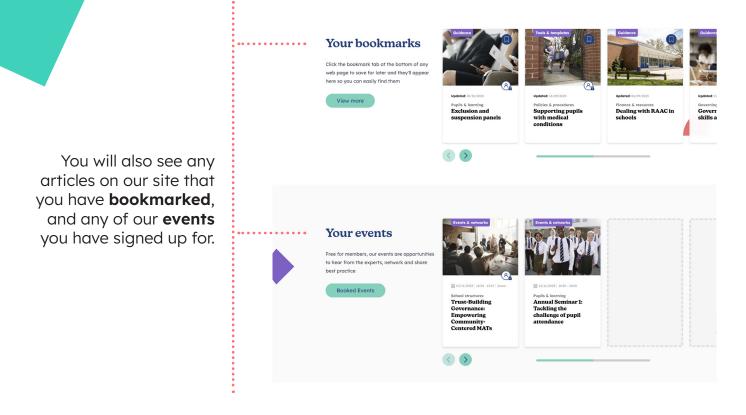
Manage your account Help & support Bookmarks Booked Events Your benefits

Your benefits





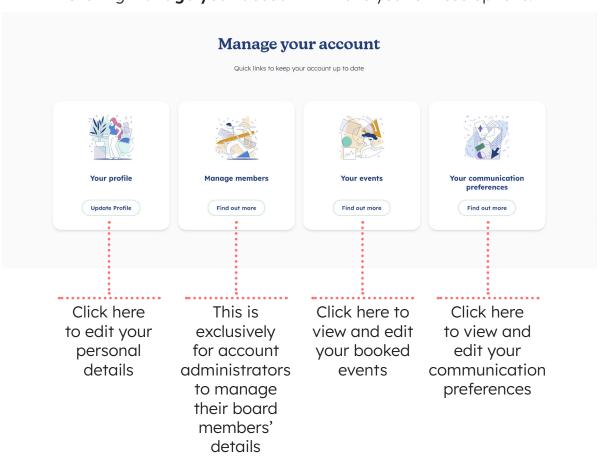




You have a series of quick links at the top of the page.



Clicking Manage your account will take you to these options:

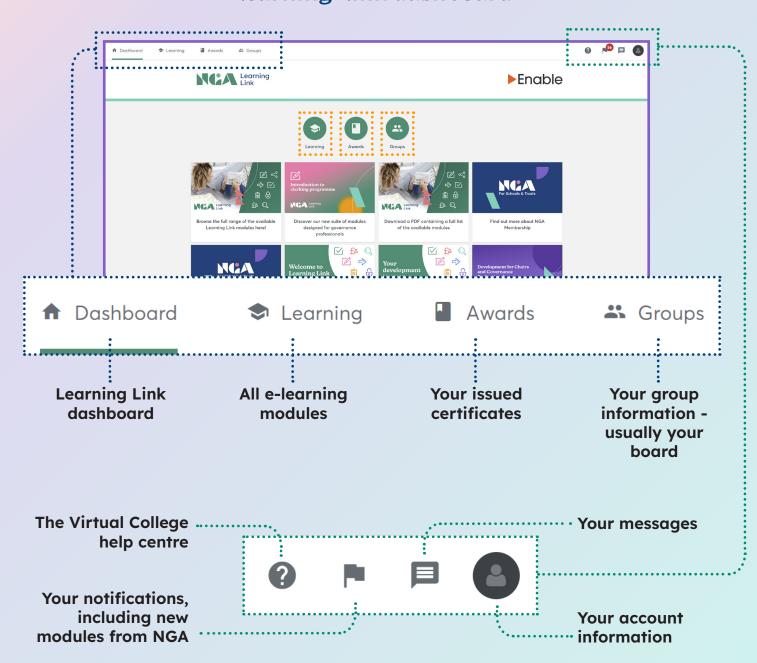


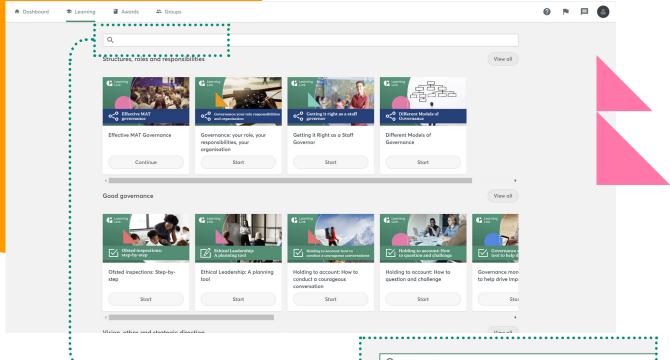
Accessing your learning

Once you are logged into your account, to access all our e-learning you need to click Learning Link in the top right corner of the website. This will take you to our external e-learning platform, where all our modules are hosted and your training record is kept.



This will take you to the Learning Link dashboard

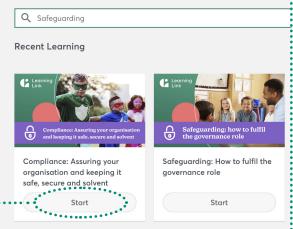


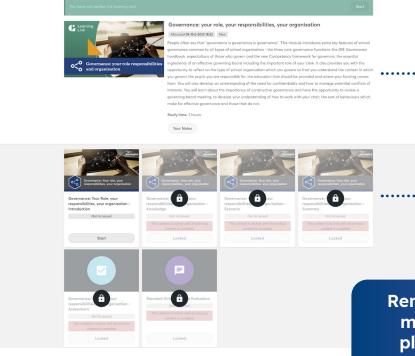


Scroll down the page to browse our categories or search for something specific in the search bar at the top of the page.

Click **'Start'** to be taken to the summary page for the module.

Learning / Module



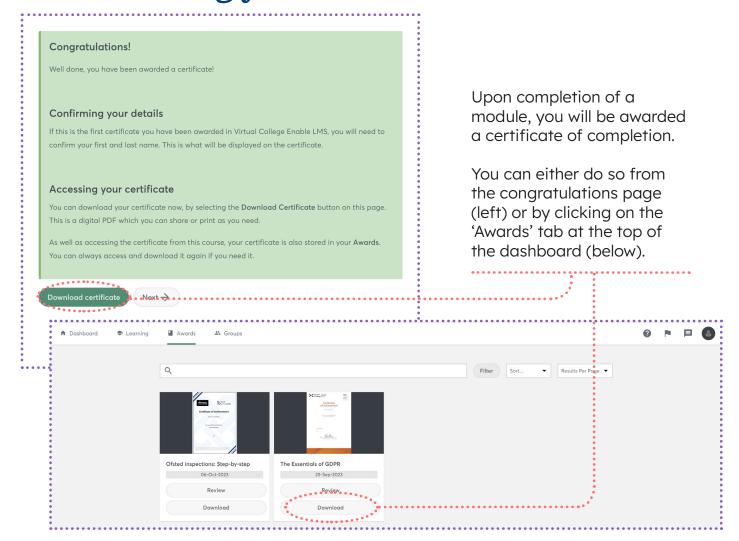


A summary of the module, including estimated study time

Most modules are broken down into smaller units, and some include an assessment and evaluation. Each unit will unlock when the previous one is completed.

Remember, you can pause your module at any point and the platform will remember your place and you can continue it at any time.

Downloading your certificates





Accessing our support hub

We have a team dedicated to helping you get everything you need our of our e-learning platform. Some of your queries might be answered by visiting our Frequently Asked Questions page:



For any other queries, please contact us on:





